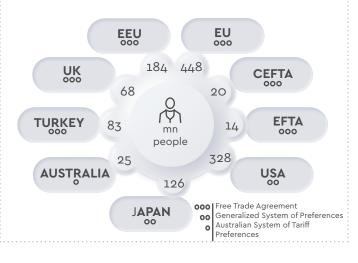


# SERBIA YOUR NEXT INVESTMENT

DESTINATION

# **GEOSTRATEGIC POSITION**

Goods made in Serbia benefit from several Free Trade Agreements and Generalized System of Preferences which provide simplified placement on markets with **1,3 bn people**.





## SERBIA AT A GLANCE

88,499 km² Territory

0 . ( - 1

€ 46,7 bn GDP (2020) (2020) **€ 6,783\* RSD** GDP pc Currency: (2020) Serbian Dinar

7 mn

Population

Fitch: **BB+/stable** Moody's: **Ba2/stable** Credit ratings S&P: **BB+/positive** 

RSD exchange rate | EUR/RSD: 117.5821 (31.12.2021.) | USD/RSD: 103.9262

EU integration | 21<sup>st</sup> January 2014

\*estimation

Belgrade

Capital

### FAVOURABLE BUSINESS ENVIRONMENT

Functional infrastructure: Transport, Energy, Telecommunications.

- World Bank:
- Doing Business 2020: **44 poition**
- IBM Global Locations Trend 2017 :

World leader by the number of new jobs created per capita.

#### Financial Times:

The first out of 94 countries in the world by the greenfield FDI performance Index.

# Low operating costs:


- The lowest cost of electricity and postal services in the region
- Strongly motivated workforce
- Competitive tax policy







#### Average Gross 1 Monthly Salary (EUR), 2020.



SRB SVK POL CZE CRO SL

- Average Net Salary € 511
  Total cost for employer
  - (Gross 2) **€ 706**

#### **FREE ZONES**

Investors' benefits:

Services

- No customs and import duties for goods required for business operations
- VAT exemptions for energy consumption, entry of goods or selling of goods and services within zones
- Import and export of goods and services without any quantitative restrictions

# 15



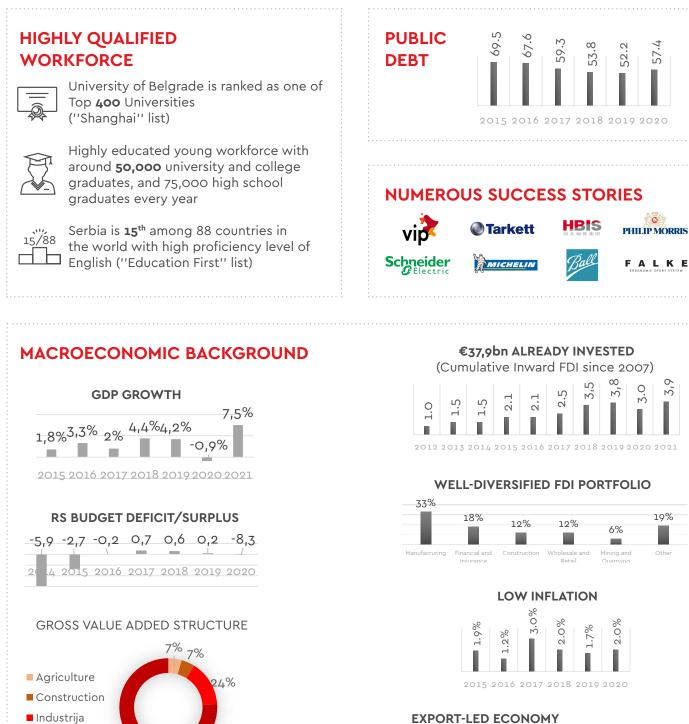


free zones



employees

- In 2018 the total value of exchanged goods and services within the zones reached €3.9 bn
- FZ Pirot has been ranked twice on the list of the best free zones in the world ("Financial Times" 2017 and 2018)



Serbian exports of goods reached record high of **€23,2bn** in 2020.